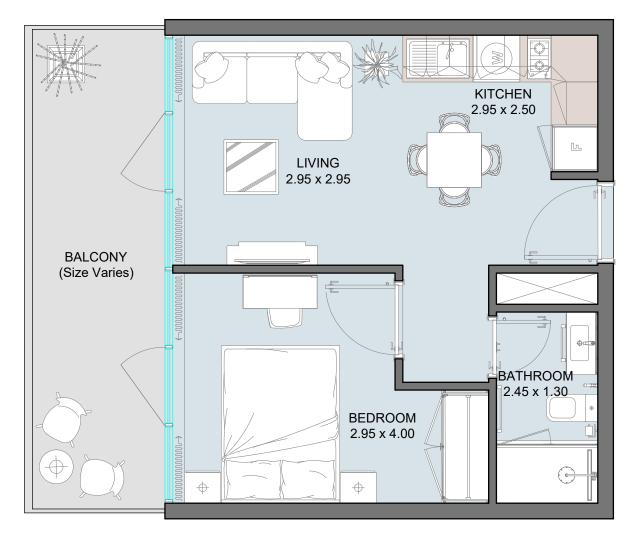
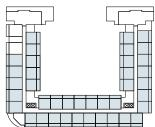
CASIS TVO Unit Types

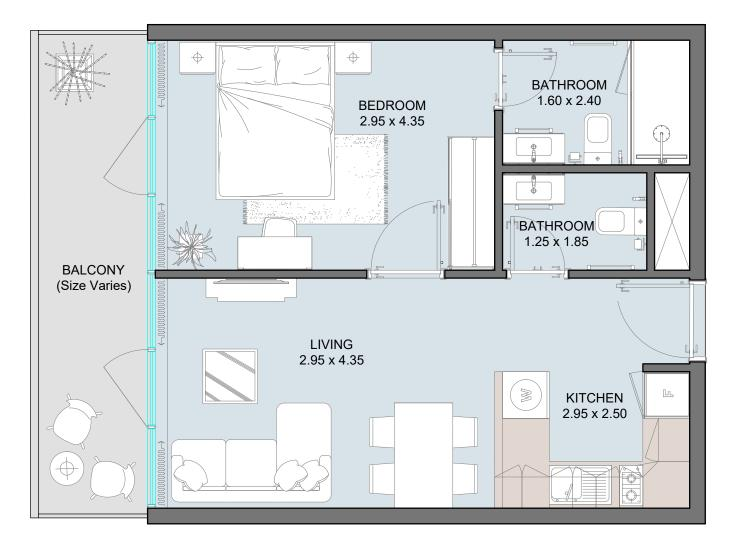
OASIS TWO

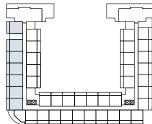




1B | Type A

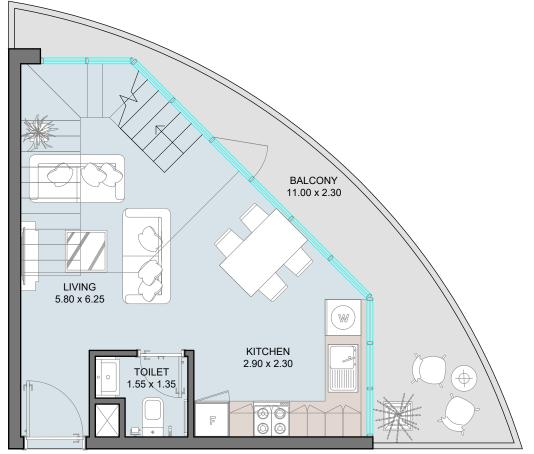
Floor Plans from 6 th Floor to 9 th Floor	
Internal Area	396 sq.ft
Outdoor Area	118 to 130 sq.ft
Total Area	500 to 518 sq.ft



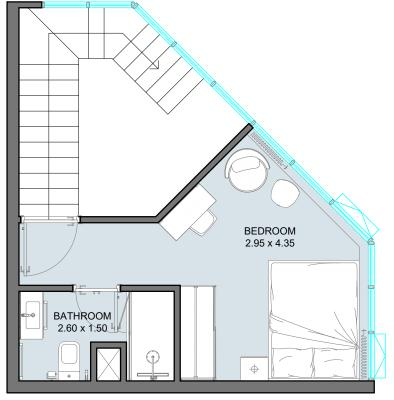


1B | Type B Floor Plans 8th Floor & 9th Floor

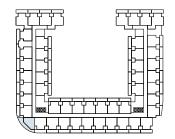
Internal Area	499 sq.ft
Outdoor Area	95 to 107 sq.ft
Total Area	577 to 606 sq.ft



Lower level



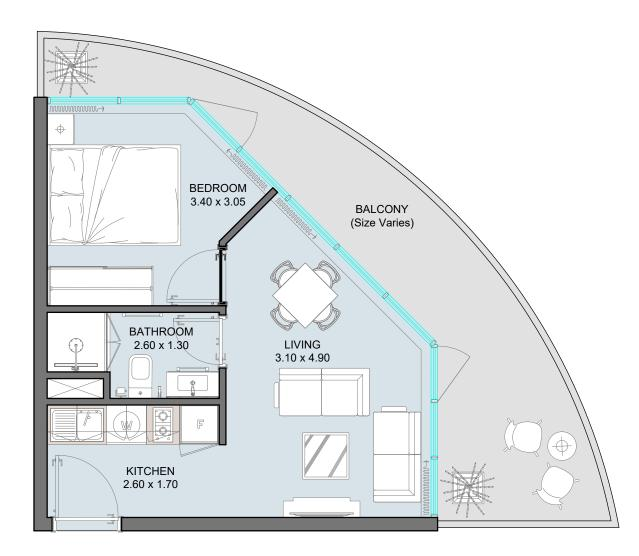
Upper level

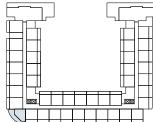


1B | Type C

Floor Pla	ans 2 th Floor & 4 th Floor	
nal Area		643
A		

Internal Area	643 sq.ft
Outdoor Area	233 sq.ft
Total Area	797 sq.ft

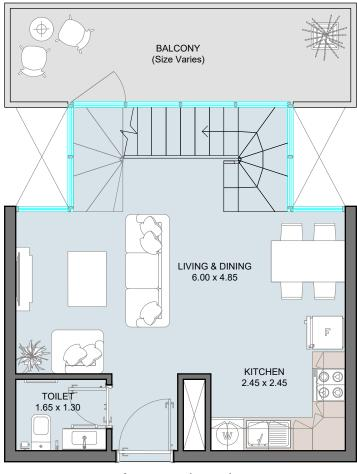




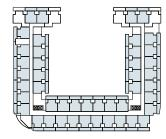
1B | Type D

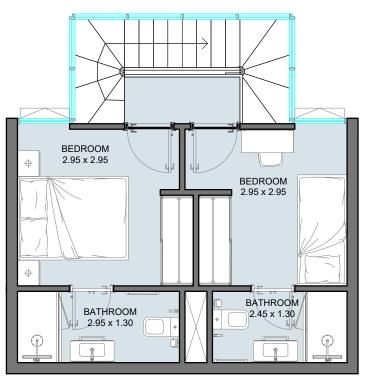
Floor Plans from 6th Floor to 9th Floor

Internal Area	394 sq.ft
Outdoor Area	169 to 221 sq.ft
Total Area	518 to 608 sq.ft



Lower level



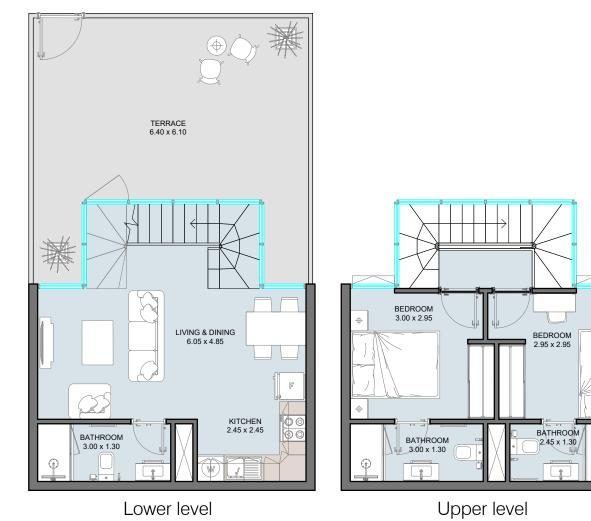


Upper level

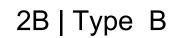
2B | Type A

Floor Plar	ns GF, 2 th , 4 th & 6 th Floor	
nal Area		872
-		

Internal Area	872 sq.ft
Outdoor Area	73 to 393 sq.ft
Total Area	890 to 1265 sq.ft



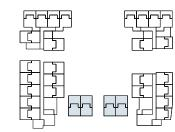
Lower level

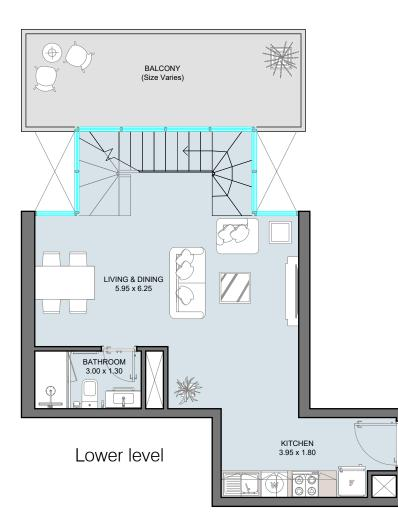


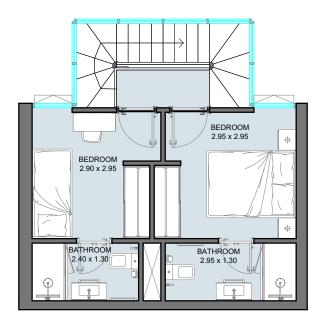
 \bigcirc

Floor Plan Ground floor

Internal Area	833 sq.ft
Outdoor Area	341 to 365 sq.ft
Total Area	1128 to 1198 sq.ft

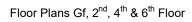




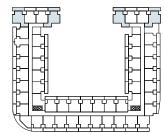


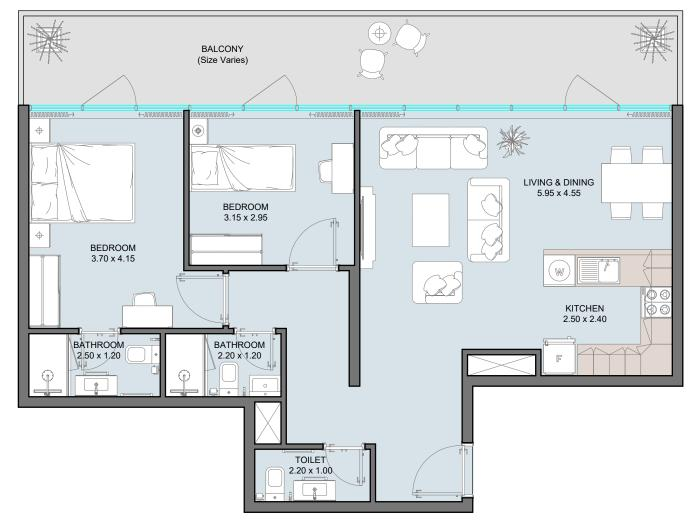
Upper level

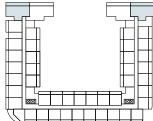
2B | Type C



Internal Area	993 sq.ft
Outdoor Area	131 to 225 sq.ft
Total Area	1044 to 1174 sq.ft



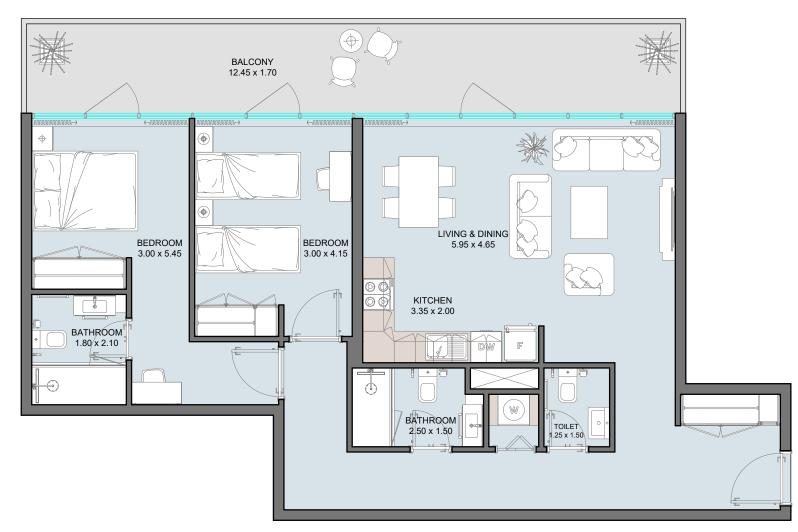


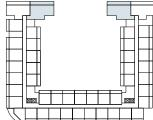


2B | Type D

Floor Plan 8th Floor

Internal Area	840 sq.ft
Outdoor Area	250 to 255 sq.ft
Total Area	1083 to 1094 sq.ft

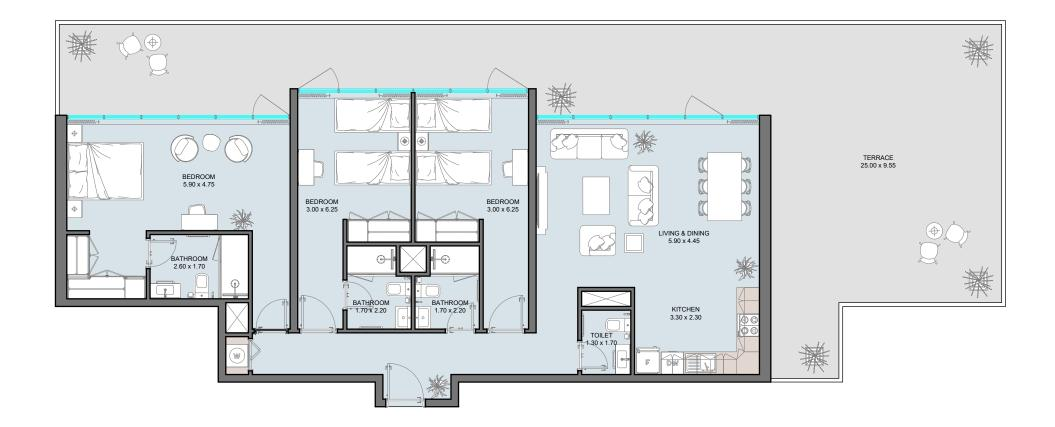


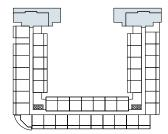


2B | Type E

Floor Plan 8th Floor

Internal Area	1002 sq.ft
Outdoor Area	252 sq.ft
Total Area	1254 sq.ft





3B | Type A

Floor Plan 9th Floor

Internal Area	1400 sq.ft
Outdoor Area	1050 to 1093 sq.ft
Total Area	2405 to 2493 sq.ft